

Please be informed that the data shown in this PDF Document is generated from our Online Catalog. Please find the complete data in the user's documentation. Our General Terms of Use for Downloads are valid (http://download.phoenixcontact.com)



HEAVYCON ADVANCE EMV sleeve housing B16, with bayonet locking, height 100 mm, with 1xM40 thread, lateral cable outlet



## Key commercial data

| Packing unit                         | 1 PCE      |
|--------------------------------------|------------|
| Weight per Piece (excluding packing) | 386.48 GRM |
| Custom tariff number                 | 85389099   |
| Country of origin                    | Germany    |

### Technical data

#### **Dimensions**

| Height                        | 100 mm |
|-------------------------------|--------|
| Width                         | 57 mm  |
| Length                        | 126 mm |
| Length of the assembly cutout | 86 mm  |
| Width of the assembly cutout  | 35 mm  |

#### Ambient conditions

| Degree of protection of housing (IP) | IP65          |
|--------------------------------------|---------------|
|                                      | IP67          |
| Ambient temperature (operation)      | -40 °C 125 °C |

#### General

| Note         | For contact inserts HC-B16, BB32, D40, DD72, HS6, HV6, M, K |
|--------------|---|
| Design       | B16   |
| Housing type | Sleeve housings   |
| Locking type | Bayonet locking   |
| Cable exit   | Lateral   |



## Technical data

## General

| Screw connection             | None  |
|------------------------------|---|
| Type of the screw connection | 1x M40  |
| Housing material             | Aluminum die-cast   |
| Housing surface material     | EMC coating, silver   |
| Seal material                | NBR, conductive   |
| Material lock                | High-grade steel  |
| Material grip body interlock | PA-GF   |
| Assembly instructions        | In order to guarantee that the ground conductor contact functions even when plugged in at an angle, the two panel mounting flanges must have sufficient electrical contact with the metal mounting panel. |
| Connection                   | If insulating powder coating is present on the control cabinet panel, it should be removed from the profile gasket area in order to ensure optimum shielding.   |

## Classifications

## eCl@ss

| eCl@ss 4.0 | 272607xx |
|------------|----------|
| eCl@ss 4.1 | 27260701 |
| eCl@ss 5.0 | 27143424 |
| eCl@ss 5.1 | 27143424 |
| eCl@ss 6.0 | 27371205 |
| eCl@ss 7.0 | 27371205 |
| eCl@ss 8.0 | 27371205 |

#### **ETIM**

| ETIM 2.0 | EC000437 |
|----------|----------|
| ETIM 3.0 | EC000437 |
| ETIM 4.0 | EC000437 |
| ETIM 5.0 | EC000437 |

### UNSPSC

| UNSPSC 6.01   | 31261502 |
|---------------|----------|
| UNSPSC 7.0901 | 31261502 |
| UNSPSC 11     | 31261502 |
| UNSPSC 12.01  | 31261502 |
| UNSPSC 13.2   | 31261502 |



#### Accessories

Accessories

Full screw connection

Cable gland - HC-EMV-KV-M40(19-28) - 1690545



EMC screw connection up to 5 bar, thread length: 15 mm, cable diameter: 19.0 - 28.0 mm, WAF 45, screw connection:

### Panel mounting flange

Mounting flange - HC-B-BF - 1604641



Panel mounting flange for HEAVYCON ADVANCE TMB housing with bayonet locking

Mounting flange - HC-B-BF-SET - 1604654



Bayonet mounting flange set, consisting of 2 mounting flanges with 4 self-tapping Torx® head screws and 4 fan-type spacers

#### Protective cover

Protective covers - HC-B 16-TMB-SD-IP65 - 1690956

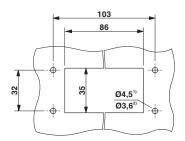


HEAVYCON ADVANCE IP65 protective cover B16, with bayonet locking, with retaining cord, diameter of retaining cord eyelet 3 mm

## **Drawings**

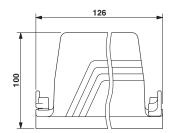


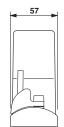
Dimensioned drawing



Panel cutout

### Dimensioned drawing





© Phoenix Contact 2013 - all rights reserved http://www.phoenixcontact.com

 $<sup>^{2)}</sup>$  When self-tapping screws are used (Torx® 20, M4)